

## MILLVIEW PARK

BOCKING, BRAINTREE





# DISCOVER A BETTER WAY TO LIVE

Life is not just about waking up in a beautiful home. It's about everything that goes with it. From stunning open plan kitchens and entertaining spaces, to places that make the most of the outdoors through to our outstanding customer experiences. Welcome to a better way of living.






## BETTER BY DESIGN

Imagine how much better life would be, with a little more thought and a lot more space. Waking up in a home full of unique character where everything feels carefully considered inside and out. A place where you can relax, think, breathe, work and play in beautifully designed spaces. With Redrow, it's the level of care we bring, that makes all the difference.

# **BETTER**PLACES

Picture yourself in a peaceful setting where nature is just a short walk away. Where there's a feeling of tranquility as you enjoy a new, relaxed lifestyle, away from the hustle and bustle. A place where there's a sense of community, of living life at your own pace amongst beautiful street scenes and green open spaces where neighbours and dog walkers meet. That's what sets your new neighbourhood apart.





# **BETTER**EXPERIENCES

There's a better way to move home and it's with Redrow. It starts with managing your appointments and completing your reservation online. From there, you'll get to know your home and neighbours with a home preview and welcome party. Once you're in your home our home owner support section of My Redrow will help you get settled.





# AN INSPIRED **NEW HOME**

## Explore what makes this collection so unique

We're dedicated to designing and building homes with character that people are proud to live in. Inspired by the past but designed for the future, this collection offers the best of both worlds.

## WHAT MAKES THIS COLLECTION SO UNIQUE?

Our aim has always been to build homes of the highest quality, reflecting the craftsmanship and details associated with the Arts and Crafts movement. It's this combined with the modern, high


Every inch of our homes has been carefully considered, from features such as traditional porches supported by timber posts with gallows brackets to brick plinths that run around the property. These features end interiors we pride ourselves add grandeur and depth to the winning collection so enviable. anchoring effect.












## ENJOY THE AREA

Vibrant Braintree has plentiful amenities, so shopping will always be straightforward here. Within a 10 minute drive of home you'll find Sainsbury's, Tesco and Iceland supermarkets, with Co-operative and One Stop Shop convenience stores even closer. Busy Braintree town centre, meanwhile, is just 8 minutes away in the car and offers a range of household name stores and independent shops. The Braintree Village shopping centre has a range of discount outlet stores and is less than 10 minutes away in the car, while the George Yard Shopping Centre, an open-air mall with a variety of high street shops, is also a popular choice.

For eating and drinking out, there is a diverse and varied scene. From sumptuous pizzas at Cressing's il Salice and mouth-watering meals at Bill's in Braintree to succulent steaks at the Chophouse and the best of British, gastro style, at Weavers Restaurant, there will be eateries to suit all tastes and requirements.





# ENJOY AN ACTIVE LIFESTYLE

Anyone who enjoys sport and fitness will be well catered for at Millview Park. Braintree's Bannatyne Health Club is little more than 10 minutes away by road and has a gym, swimming pool, fitness studio and café bar. Golfers, meanwhile, can enjoy a round or two at the picturesque Braintree and Gosfield Lake golf clubs.

Film fans can catch all the latest blockbusters at Braintree's Cineworld cinema, while for fresh air and exercise, Great Notley Country Park is less than 15 minutes away by road. Home to the longest play trail in Essex and a fun Sky Ropes course for youngsters, this scenic attraction is ideal for family days out, whether you're looking to take a relaxing stroll, enjoy a bike ride or relax with a picnic in the sunshine.

# OPPORTUNITIES FOR LEARNING

Parents will be pleased to find a good range of schools catering for youngsters at all stages. Bocking Church Street Primary Community School is located just down the road from the development and is rated 'Good' by Ofsted, while Lyons Hall primary is less than a 10 minute drive and is rated 'Outstanding'.

For older students, the Edith Borthwick School is a similar journey time and is rated 'Good', while Tabor Academy is even closer and has the same rating. For higher education, Anglia Ruskin University in Chelmsford comes highly recommended.





## GETTING AROUND

Millview Park has excellent transport connections, whether you're travelling by road or rail. The thriving towns of Colchester and Chelmsford are 26 and 29 minutes away in the car respectively, while London commuters can reach the centre of the capital in around 1 hour and 22 minutes.

For rail travel, Braintree train station is around an 8 minute drive and offers services to London Liverpool Street (1 hour) Chelmsford (25 minutes) and Shenfield (38 minutes).

When it comes to air travel, options are plentiful, with London Stansted Airport (25 minutes), London Luton Airport (1 hour and 16 minutes) and London Southend Airport (54 minutes) all offering flights around the globe.

## WE PUT MORE IN

At Redrow we work hard to contribute to the existing facilities and create new ones, to dovetail our development into the local community. Below are some of the community benefits installed at **Millview Park.** 





# SO YOU GET MORE OUT

- → Public Green Spaces
- → Cycleways & Footpaths
- → Community Orchard
- → Play areas

## EXPLORE **MILLVIEW PARK**



#### KEY





STRATFORD LIFESTYLE
3 BEDROOM
DETACHED HOME





KESWICK
LIFESTYLE MID
2 BEDROOM
MID-TERRACED HOME





DETACHED HOME

SHAFTSBURY
4 BEDROOM
DETACHED HOME

CAMBRIDGE 4 BEDROOM DETACHED HOME

HAMPSTEAD 5 BEDROOM DETACHED HOME

HIGHGATE 5 BEDROOM DETACHED HOME















WINDSOR 3 BEDROOM DETACHED HOME









#### AFFORDABLE HOUSING

- Shared Ownership



 Apartments **V** - Visitor Parking BCP - Bin Collection Point

S/S - Sub Station

Chester C - (C Indicates decorative chimney)

This plan is indicative and is intended for guidance only and does not form part of any contract or agreement, nor does it show ownership boundaries, easements or wayleaves and is subject to change. For specific details, other than general site layout, please liaise directly with our Sales Consultant.





## EXPLORE **MILLVIEW PARK**

OXFORD LIFESTYLE
3 BEDROOM
DETACHED HOME

4 BEDROOM SEMI-DETACHED HOME

4 BEDROOM SEMI-DETACHED HOME

CAMBRIDGE 4 BEDROOM DETACHED HOME

HARROGATE 4 BEDROOM DETACHED HOME

OXFORD 4 BEDROOM DETACHED HOME

DETACHED HOME

SHAFTESBURY

4 BEDROOM DETACHED HOME

4 BEDROOM DETACHED HOME

HAMPSTEAD 4 BEDROOM DETACHED HOME































3 BEDROOM SEMI-DETACHED HOME





LEAMINGTON LIFESTYLE





#### AFFORDABLE HOUSING

- Shared Ownership

- Affordable Rent

👺 - Apartments

**NEAP** - Neighbourhood Equipped Area of Play **LEAP** - Local Equipped Area of Play

This plan and the location of affordable homes is indicative and is intended for guidance only and does not form part of any contract or agreement, nor does it show ownership boundaries, easements or wayleaves and is subject to change. For specific details, other than general site layout, please liaise directly with our Sales Consultant.



**⋄** REDROW









# THE KESWICK

TWO BEDROOM END TERRACED HOME







GROUND FLOOR FIRST FLOOR

### THE KESWICK END

#### **GROUND FLOOR**

1 Kitchen/Dining	16'0" x 12'4"	4.90 × 3.80 ı
2 Lounge	14'4" × 12'1"	4.40 x 3.70 r
3 Cloaks	5'2" x 3'6"	1.60 x 1.10 m

#### FIRST FLOOR

4	Bedroom 1	12'2" x 10'8"	3.74 x 3.31 m
5	En-suite	8'6" x 3'4"	2.64 x 1.06 m
6	Bedroom 2	16'0 x 10'5"	4.90 x 3.21 m
7	Bathroom	9'0" x 5'5"	2.75 x 1.70 m



Customers should note this illustration is an example of the Keswick End house type. All dimensions indicated are approximate and the furniture layout is for illustrative purposes only. Homes may be 'handed' (mirror image) versions of the illustrations, and may be detached, semi-detached or terraced. Materials used may differ from plot to plot including render and roof tile colours. Detailed plans and specifications are available for inspection for each plot at our Customer Experience Suite or Sales Centre during working hours and customers must check their individual specifications prior to making a reservation. Please note that the specification show in this plan may include optional upgrades from standard specification. Please speak with your Sales Consultant or visit MyRedrow for more information. 01597-23 EG\_KESW\_EM.2

ov - oven

ff - fridge freezer

wd - washer/dryer space



Denotes where dimensions are taken from. All wardrobes are subject to site specification. Please see Sales Consultant for further details.







# THE KESWICK

TWO BEDROOM MID TERRACED HOME







GROUND FLOOR FIRST FLOOR

### THE KESWICK MID

#### **GROUND FLOOR**

1	Kitchen/Dining	16'0" × 12'4"	4.90 x 3.80 m
2	Lounge	14'4" × 12'1"	4.40 x 3.70 m
3	Cloaks	5'2" x 3'6"	1.60 x 1.10 m

#### FIRST FLOOR

4 Bedroom 1	12'2" x 10'8"	3.74 x 3.31 m
5 En-suite	8'6" x 3'4"	2.64 x 1.06 m
6 Bedroom 2	16'0 x 10'5"	4.90 x 3.21 m
7 Bathroom	9'0" x 5'5"	2.75 x 1.70 m



Customers should note this illustration is an example of the Keswick End house type. All dimensions indicated are approximate and the furniture layout is for illustrative purposes only. Homes may be 'handed' (mirror image) versions of the illustrations, and may be detached, semi-detached or terraced. Materials used may differ from plot to plot including render and roof tile colours. Detailed plans and specifications are available for inspection for each plot at our Customer Experience Suite or Sales Centre during working hours and customers must check their individual specifications prior to making a reservation. Please note that the specification show in this plan may include optional upgrades from standard specification.

Please speak with your Sales Consultant or visit MyRedrow for more information. 01597-23 EG\_KESW\_MM.2

Denotes where dimensions are taken from. All wardrobes are subject to site specification. Please see Sales Consultant for further details.

ov - oven

ff - fridge freezer

wd - washer/dryer space









# LETCHWORTH LIFESTYLE

TWO BEDROOM SEMI-DETACHED HOME







GROUND FLOOR FIRST FLOOR

# THE LETCHWORTH LIFESTYLE

#### **GROUND FLOOR**

1 Kitchen/Dining	18'0" × 14'4"	5.50 × 3.47 ı
2 Lounge	16'0" × 10'11"	4.89 x 3.35
3 Cloaks	6'4" × 2'11"	1.94 x 0.90 r

#### FIRST FLOOR

4 Bedroom 1	14'1" × 11'1"	4.28 x 3.38 m
5 En-suite 1	8'8" x 6'8"	2.64 x 2.03 m
6 Bedroom 2	13'7" × 10'3"	4.14 x 3.13 m
7 En-suite 2	7'5" × 5'7"	2.27 x 1.70 m



Customers should note this illustration is an example of the Letchworth Lifestyle house type. All dimensions indicated are approximate and the furniture layout is for illustrative purposes only. Homes may be 'handed' (mirror image) versions of the illustrations, and may be detached, semi-detached or terraced. Materials used may differ from plot to plot including render and roof tile colours. Detailed plans and specifications are available for inspection for each plot at our Customer Experience Suite or Sales Centre during working hours and customers must check their individual specifications prior to making a reservation. Please note that the specification show in this plan may include optional upgrades from standard specification. Please speak with your Sales Consultant or visit MyRedrow for more information. 01597-06 EG\_LETCQ\_SM.2

ov - oven wm - washing machine space ff - fridge freezer td - tumble dryer space

dw - dishwasher



Denotes where dimensions are taken from. All wardrobes are subject to site specification. Please see Sales Consultant for further details.





# LEAMINGTON LIFESTYLE

THREE BEDROOM DETACHED HOME







# THE LEAMINGTON LIFESTYLE

#### **GROUND FLOOR**

1	Kitchen/Dining/	25'0" x 12'8"	7.62 x 3.87 m
	Family		
2	Lounge	17'9" x 11'8"	5.42 x 3.57 m
3	Cloaks	6'6" x 5'11"	1.99 x 1.80 m
4	Utility	6'1" x 5'11"	1.85 x 1.80 m

#### FIRST FLOOR

5	Bedroom 1	13'5" x 11'8"	4.09 x 3.57 m
6	En-suite 1	9'3" × 7'9"	2.83 x 2.37 m
7	Wardrobe	8'2" x 5'5"	2.49 x 1.65 m
8	Bedroom 2	11'5" × 11'0"	3.49 x 3.35 m
9	En-suite 2	8'1" × 4'2"	2.46 x 1.26 m
10	Bedroom 3	13'6" x 9'3"	4.13 x 2.83 m
11	En-suite 3	9'3" x 6'0"	2.83 x 1.83 m

GROUND FLOOR FIRST FLOOR



Customers should note this illustration is an example of the Leamington Lifestyle house type. All dimensions indicated are approximate and the furniture layout is for illustrative purposes only. Homes may be 'handed' (mirror image) versions of the illustrations, and may be detached, semi-detached or terraced. Materials used may differ from plot to plot including render and roof tile colours. Detailed plans and specifications are available for inspection for each plot at our Customer Experience Suite or Sales Centre during working hours and customers must check their individual specifications prior to making a reservation. Please note that the specification show in this plan may include optional upgrades from standard specification. Please speak with your Sales Consultant or visit MyRedrow for more information. 01597-06 EG\_LEAMQ\_DM.2

ov - oven ff - fridge freezer dw - dishwasher



Denotes where dimensions are taken from. All wardrobes are subject to site specification. Please see Sales Consultant for further details.






# OXFORD LIFESTYLE

THREE BEDROOM DETACHED HOME







THE OXFORD LIFESTYLE

#### **GROUND FLOOR**

1	Kitchen/Dining	21'5" x 12'9"	6.53 x 3.88 m
2	Lounge	15'11" × 10'7"	4.85 x 3.23 m
3	Utility	6'7" x 5'10"	2.01 x 1.78 m
4	Cloaks	5'10" x 3'0"	1.78 x 0.92 m
5	Garage	19'4" x 9'8"	5.89 x 2.94 m

#### FIRST FLOOR

6	Bedroom 1	16'0" x 10'7"	4.87 x 3.23 m
7	Dressing	7'4" x 6'8"	2.24 x 2.03 n
8	En-suite 1	10'7" x 5'11"	3.23 x 1.80 m
9	Bedroom 2	12'7" x 10'8"	3.84 x 3.26 n
10	En-suite 2	7'11" x 5'8"	2.41 × 1.74 m
11	Bedroom 3	11'9" × 9'11"	3.57 x 3.02 n
12	En-suite 3	8'3" x 6'6"	2.51 x 1.98 m

GROUND FLOOR FIRST FLOOR



Customers should note this illustration is an example of the Oxford Lifestyle house type. All dimensions indicated are approximate and the furniture layout is for illustrative purposes only. Homes may be 'handed' (mirror image) versions of the illustrations, and may be detached, semi-detached or terraced. Materials used may differ from plot to plot including render and roof tile colours. Detailed plans and specifications are available for inspection for each plot at our Customer Experience Suite or Sales Centre during working hours and customers must check their individual specifications prior to making a reservation. Please note that the specification show in this plan may include optional upgrades from standard specification. Please speak with your Sales Consultant or visit MyRedrow for more information. 01597-06 EG\_OXFOQ\_DM.2

ov - oven ff - fridge freezer dw - dishwasher



Denotes where dimensions are taken from. All wardrobes are subject to site specification. Please see Sales Consultant for further details.







# STRATFORD LIFESTYLE

THREE BEDROOM DETACHED HOME







### THE STRATFORD LIFESTYLE

#### **GROUND FLOOR**

1 Lounge 16'4" × 11'6" 4.97 x 3.51 m

Kitchen/

Dining

5.93 x 4.54 m 19'5" × 14'11"

3.62 x 2.87 m

3 Cloaks 2.20 x 1.07 m 7'3" x 3'6"

#### FIRST FLOOR

6 Bedroom 2

4 Bedroom 1 14'5" × 10'10" 4.40 x 3.30 m

5 En-suite 1 8'4" x 7'3" 2.54 x 2.20 m 11'11" × 9'5"

7 En-suite 2 6'1" × 4'7" 1.86 x 1.39 m

8 Bedroom 3 10'6" x 9'9" 3.20 x 2.97 m

9 En-suite 3 6'4" × 4'1" 1.93 x 1.24 m

**GROUND FLOOR** FIRST FLOOR



Customers should note this illustration is an example of the Stratford Lifestyle house type. All dimensions indicated are approximate and the furniture layout is for illustrative purposes only. Homes may be 'handed' (mirror image) versions of the illustrations, and may be detached, semi-detached or terraced. Materials used may differ from plot to plot including render and roof tile colours. Detailed plans and specifications are available for inspection for each plot at our Customer Experience Suite or Sales Centre during working hours and customers must check their individual specifications prior to making  $a \, reservation. \, Please \, note \, that \, the \, specification \, show \, in \, this \, plan \, may \, include \, optional \, upgrades \, from \, standard \, specification.$ Please speak with your Sales Consultant or visit MyRedrow for more information. 01597-06 EG\_STRAQ\_DM.2

ff - fridge freezer dw - dishwasher



Denotes where dimensions are taken from. All wardrobes are subject to site specification. Please see Sales Consultant for further details.

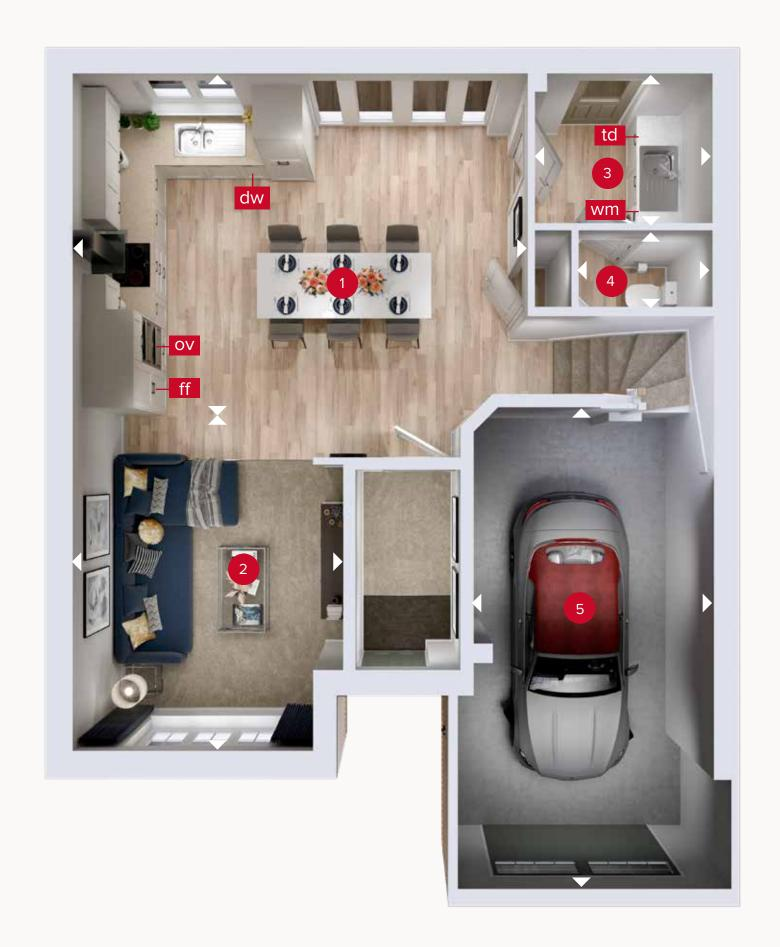




# THEWORKSOR

THREE BEDROOM DETACHED HOME







### THE WINDSOR

#### **GROUND FLOOR**

1	Kitchen/ Dining	18'2" x 13'5"	5.53 x 4.09 m
2	Lounge	14'2" × 10'8"	4.32 x 3.26 m
3	Utility	7'4" × 6'3"	2.22 x 1.91 m
4	Cloaks	5'6" x 3'1"	1.69 x 0.94 m
5	Garage	19'1" × 9'10"	5.81 x 3.00 m

#### FIRST FLOOR

6 Bedroom 1	17'0" × 9'6"	5.19 x 2.89 m
7 En-suite	8'2" x 4'3"	2.48 x 1.29 m
8 Bedroom 2	10'3" x 9'6"	3.12 x 2.91 m
9 Bedroom 3	9'9" × 8'10"	2.97 x 2.69 m
10 Study	11'5" × 7'3"	3.48 x 2.22 m
11 Bathroom	6'9" x 6'4"	2.07 x 1.94 m

GROUND FLOOR FIRST FLOOR



Customers should note this illustration is an example of the Windsor house type. All dimensions indicated are approximate and the furniture layout is for illustrative purposes only. Homes may be 'handed' (mirror image) versions of the illustrations, and may be detached, semi-detached or terraced. Materials used may differ from plot to plot including render and roof tile colours. Detailed plans and specifications are available for inspection for each plot at our Customer Experience Suite or Sales Centre during working hours and customers must check their individual specifications prior to making a reservation. Please note that the specification show in this plan may include optional upgrades from standard specification. Please speak with your Sales Consultant or visit MyRedrow for more information. 01597-06 EG\_WINS\_DM.2

ov - oven ff - fridge freezer dw - dishwasher



Denotes where dimensions are taken from. All wardrobes are subject to site specification. Please see Sales Consultant for further details.

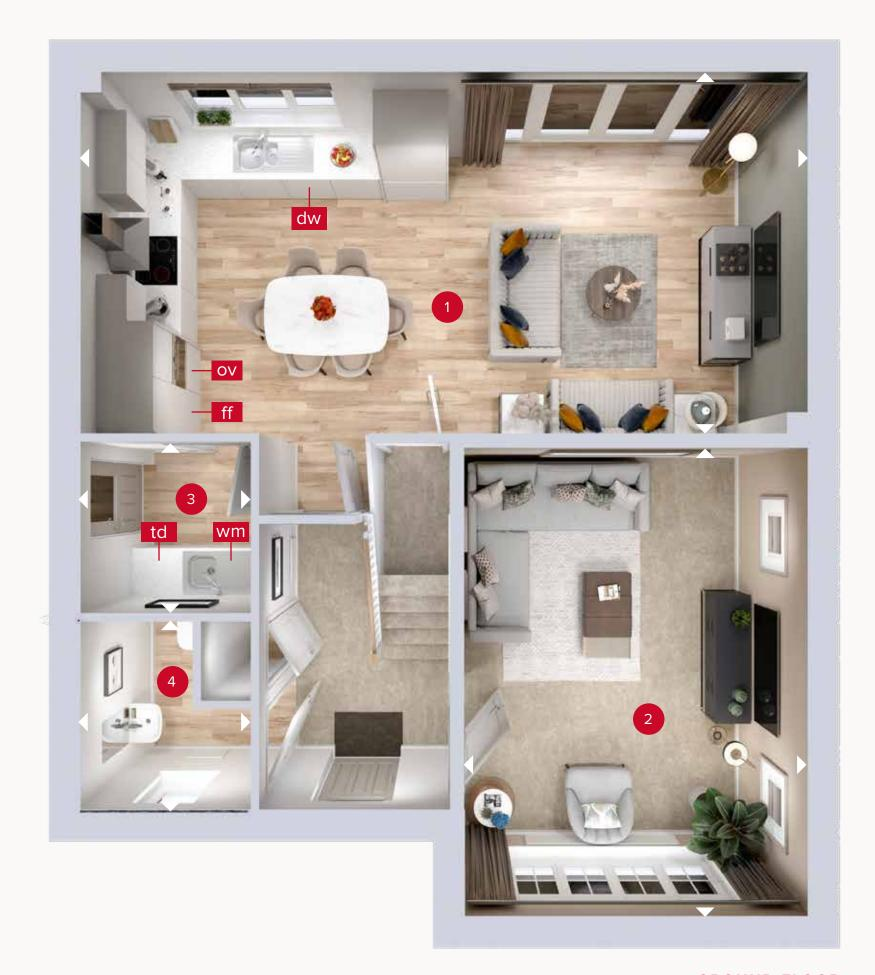





# CAMBRIDGE

FOUR BEDROOM DETACHED HOME







#### **GROUND FLOOR**

#### FIRST FLOOR

### THE CAMBRIDGE

#### **GROUND FLOOR**

1 Kitchen/Dining/	25'0" x 12'8"	7.62 x 3.87 r
Family		
2 Lounge	16'3" x 11'8"	4.95 x 3.57 ı
3 Utility	6'1" × 5'11"	1.85 x 1.80 m
4 Cloaks	6'6" × 5'11"	1.99 x 1.80 m

#### FIRST FLOOR

5	Bedroom 1	13'8" x 12'11"	4.16 x 3.94 r
6	En-suite	8'2" x 4'3"	2.49 x 1.30 r
7	Bedroom 2	13'8" × 11'0"	4.17 x 3.36 n
8	Bedroom 3	11'7" × 8'2"	3.52 × 2.49
9	Bedroom 4	11'9" × 9'1"	3.58 x 2.76
10	Bathroom	8'4" × 7'2"	2.53 x 2.19 r



Customers should note this illustration is an example of the Cambridge house type. All dimensions indicated are approximate and the furniture layout is for illustrative purposes only. Homes may be 'handed' (mirror image) versions of the illustrations, and may be detached, semi-detached or terraced. Materials used may differ from plot to plot including render and roof tile colours. Detailed plans and specifications are available for inspection for each plot at our Customer Experience Suite or Sales Centre during working hours and customers must check their individual specifications prior to making a reservation. Please note that the specification show in this plan may include optional upgrades from standard specification. Please speak with your Sales Consultant or visit MyRedrow for more information. 01597-06 EG\_CAMB\_DM.2

ff - fridge freezer dw - dishwasher



Denotes where dimensions are taken from. All wardrobes are subject to site specification. Please see Sales Consultant for further details.




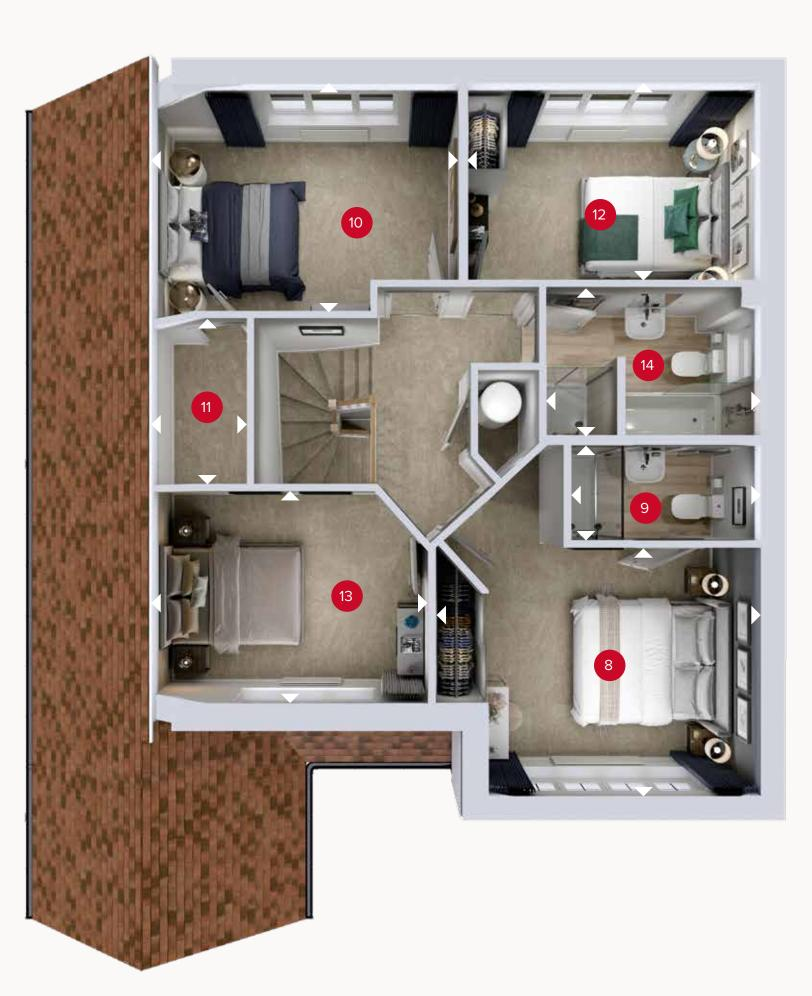


# CHESTER

FOUR BEDROOM DETACHED HOME







GROUND FLOOR FIRST FLOOR

### THE CHESTER

#### **GROUND FLOOR**

1	Lounge	16'4" × 10'11"	4.98 x 3.34 m
2	Kitchen	11'8" x 9'11"	3.56 x 3.03 m
3	Dining	10'0" x 9'8"	3.04 x 2.96 m
4	Family	12'7" × 10'7"	3.84 x 3.23 m
5	Utility	9'6" × 5'1"	2.88 x 1.55 m
6	Cloaks	5'8" x 3'7"	1.74 x 1.09 m
7	Garage	18'6" × 10'0"	5.63 x 3.05 m

#### FIRST FLOOR

8	Bedroom 1	13'3" × 10'1"	4.04 x 3.08 m
9	En-suite	7'11" × 3'11"	2.41 x 1.20 m
10	Bedroom 2	12'10" × 9'8"	3.91 x 2.96 m
11	Dressing Room	6'10" x 4'2"	2.07 x 1.26 m
12	Bedroom 3	12'0" × 8'4"	3.66 x 2.54 m
13	Bedroom 4	11'8" x 8'8"	3.56 x 2.64 m
14	Bathroom	8'10" x 6'1"	2.69 x 1.86 m



Customers should note this illustration is an example of the Chester house type. All dimensions indicated are approximate and the furniture layout is for illustrative purposes only. Homes may be 'handed' (mirror image) versions of the illustrations, and may be detached, semi-detached or terraced. Materials used may differ from plot to plot including render and roof tile colours. Detailed plans and specifications are available for inspection for each plot at our Customer Experience Suite or Sales Centre during working hours and customers must check their individual specifications prior to making a reservation. Please note that the specification show in this plan may include optional upgrades from standard specification. Please speak with your Sales Consultant or visit MyRedrow for more information. 01597-06 EG\_CHTR\_DM.2

ov - oven ff - fridge freezer

dw - dishwasher space



Denotes where dimensions are taken from. All wardrobes are subject to site specification. Please see Sales Consultant for further details.







# CHESTER C

FOUR BEDROOM DETACHED HOME







### THE CHESTER C

#### **GROUND FLOOR**

1	Lounge	16'4" × 10'11"	4.98 x 3.34 m
2	Kitchen	11'8" × 9'11"	3.56 x 3.03 m
3	Dining	10'0" × 9'8"	3.04 x 2.96 m
4	Family	12'7" × 10'7"	3.84 x 3.23 m
5	Utility	9'6" x 5'1"	2.88 x 1.55 m
6	Cloaks	5'8" x 3'7"	1.74 x 1.09 m
7	Garage	18'6" × 10'0"	5.63 x 3.05 m

#### FIRST FLOOR

8	Bedroom 1	13'3" × 10'1"	4.04 x 3.08 m
9	En-suite	7'11" × 3'11"	2.41 x 1.20 m
10	Bedroom 2	12'10" × 9'8"	3.91 x 2.96 m
11	Dressing Room	6'10" x 4'2"	2.07 x 1.26 m
12	Bedroom 3	12'0" x 8'4"	3.66 x 2.54 m
13	Bedroom 4	11'8" × 8'8"	3.56 x 2.64 m
14	Bathroom	8'10" x 6'1"	2.69 x 1.86 m



Customers should note this illustration is an example of the Chester C house type. All dimensions indicated are approximate and the furniture layout is for illustrative purposes only. Homes may be 'handed' (mirror image) versions of the illustrations, and may be detached, semi-detached or terraced. Materials used may differ from plot to plot including render and roof tile colours. Detailed plans and specifications are available for inspection for each plot at our Customer Experience Suite or Sales Centre during working hours and customers must check their individual specifications prior to making a reservation. Please note that the specification show in this plan may include optional upgrades from standard specification. Please speak with your Sales Consultant or visit MyRedrow for more information. 01597-06 EG\_CHTRC\_DM.2

ov - oven ff - fridge freezer

dw - dishwasher space



Denotes where dimensions are taken from. All wardrobes are subject to site specification. Please see Sales Consultant for further details.





# HENLEY

FOUR BEDROOM DETACHED HOME







GROUND FLOOR FIRST FLOOR

### THE HENLEY

#### **GROUND FLOOR**

1 Lounge	17'8" x 11'8"	5.37 x 3.57 m
2 Kitchen	13'4" x 11'5"	4.07 x 3.49 m
3 Dining	12'8" × 11'9"	3.86 x 3.57 m
4 Family	13'2" × 12'0"	4.03 x 3.65 m
5 Utility	6'3" x 5'11"	1.90 x 1.79 m
6 Cloaks	7'6" x 3'7"	2.28 x 1.10 m
7 Garage	17'1" × 17'0"	5.21 x 5.19 m

#### FIRST FLOOR

8	Bedroom 1	16'8" x 11'8"	5.09 x 3.57 m
9	En-suite 1	10'9" x 6'5"	3.28 x 1.94 m
10	Bedroom 2	14'4" x 10'3"	4.37 x 3.11 m
11	En-suite 2	7'5" × 5'4"	2.27 x 1.63 m
12	Bedroom 3	11'11" × 10'0"	3.63 x 3.05 m
13	Bedroom 4	12'5" x 8'6"	3.78 x 2.59 m
14	Bathroom	8'4" × 7'9"	2.54 x 2.37 m



Customers should note this illustration is an example of the Henley house type. All dimensions indicated are approximate and the furniture layout is for illustrative purposes only. Homes may be 'handed' (mirror image) versions of the illustrations, and may be detached, semi-detached or terraced. Materials used may differ from plot to plot including render and roof tile colours. Detailed plans and specifications are available for inspection for each plot at our Customer Experience Suite or Sales Centre during working hours and customers must check their individual specifications prior to making a reservation. Please note that the specification show in this plan may include optional upgrades from standard specification. Please speak with your Sales Consultant or visit MyRedrow for more information. 01597-06 EG\_HENL\_DM.2

ov - oven ff - fridge freezer dw - dishwasher

en wm - washing machine space ge freezer td - tumble dryer space

wc - wine cooler



Denotes where dimensions are taken from. All wardrobes are subject to site specification. Please see Sales Consultant for further details.





# OXFORD

FOUR BEDROOM DETACHED HOME







#### GROUND FLOOR FIRST FLOOR

### THE OXFORD

#### **GROUND FLOOR**

1	Lounge	15'11" × 10'7"	4.85 x 3.23 m
2	Kitchen/ Dining	21'5" x 12'9"	6.53 x 3.88 m
3	Utility	6'7" × 5'10"	2.01 x 1.78 m
4	Cloaks	5'10" x 3'0"	1.78 x 0.92 m
5	Garage	19'4" × 9'8"	5.89 x 2.94 m

#### FIRST FLOOR

6	Bedroom 1	16'5" x 10'7"	5.01 x 3.23 m
7	En-suite	7'2" × 6'6"	2.19 x 1.98 m
8	Bedroom 2	14'7" × 9'11"	4.45 x 3.02 m
9	Bedroom 3	12'3" × 10'7"	3.75 x 3.23 m
10	Bedroom 4	9'9" × 9'9"	2.96 x 2.96 m
11	Bathroom	7'7" × 6'8"	2.30 x 2.04 m



Customers should note this illustration is an example of the Oxford house type. All dimensions indicated are approximate and the furniture layout is for illustrative purposes only. Homes may be 'handed' (mirror image) versions of the illustrations, and may be detached, semi-detached or terraced. Materials used may differ from plot to plot including render and roof tile colours. Detailed plans and specifications are available for inspection for each plot at our Customer Experience Suite or Sales Centre during working hours and customers must check their individual specifications prior to making a reservation. Please note that the specification show in this plan may include optional upgrades from standard specification. Please speak with your Sales Consultant or visit MyRedrow for more information. 01597-06 EG\_OXFO\_DM.2

ov - oven ff - fridge freezer dw - dishwasher wm - washing machine space



Denotes where dimensions are taken from. All wardrobes are subject to site specification. Please see Sales Consultant for further details.




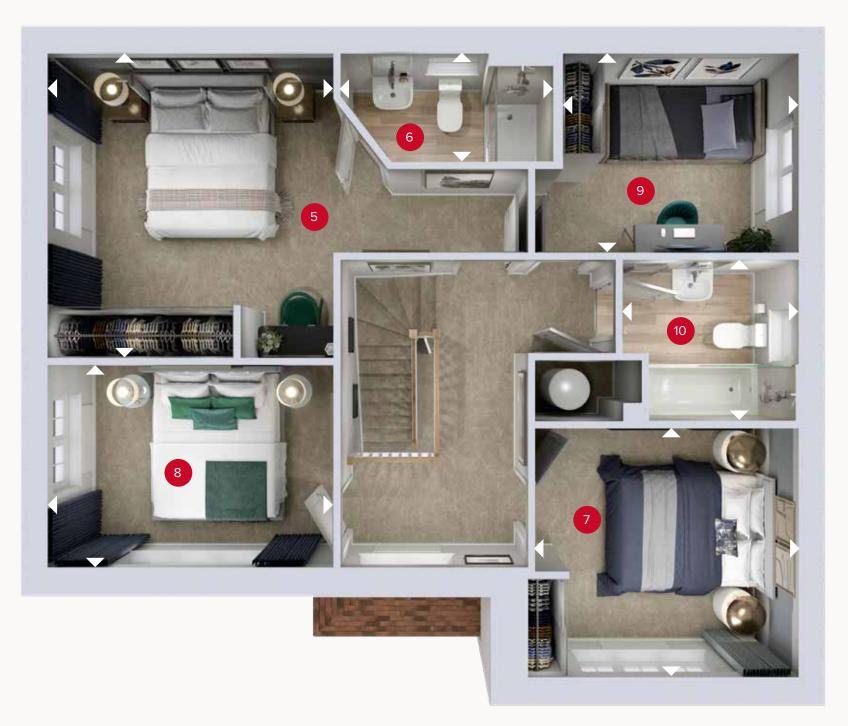


# SHAFTESBURY

FOUR BEDROOM DETACHED HOME







GROUND FLOOR FIRST FLOOR

### THE SHAFTESBURY

#### **GROUND FLOOR**

1	Kitchen/Dining/ Family	25'4" x 11'9"	7.73 x 3.57 m
2	Lounge	20'11" x 11'8"	6.38 x 3.56 m
3	Cloaks	6'6" x 3'4"	1.99 x 0.97 m
4	Utility	6'6" x 5'9"	1.99 x 1.79 m

#### FIRST FLOOR

5 Bedroom 1	12'3" × 11'11"	3.74 x 3.62 r
6 En-suite	8'6" x 4'5"	2.58 x 1.35 r
7 Bedroom 2	11'0" × 10'0"	3.35 x 3.05
8 Bedroom 3	11'11" × 8'4"	3.62 x 2.55
9 Bedroom 4	9'10" x 8'1"	3.01 x 2.45 r
10 Bathroom	7'5" x 6'9"	2.26 x 2.05



Customers should note this illustration is an example of the Shaftesbury house type. All dimensions indicated are approximate and the furniture layout is for illustrative purposes only. Homes may be 'handed' (mirror image) versions of the illustrations, and may be detached, semi-detached or terraced. Materials used may differ from plot to plot including render and roof tile colours. Detailed plans and specifications are available for inspection for each plot at our Customer Experience Suite or Sales Centre during working hours and customers must check their individual specifications prior to making a reservation. Please note that the specification show in this plan may include optional upgrades from standard specification. Please speak with your Sales Consultant or visit MyRedrow for more information. 01597-06 EG\_SHAF\_DM.2

ov - oven ff - fridge freezer dw - dishwasher wm - washing machine space td - tumble dryer space



Denotes where dimensions are taken from. All wardrobes are subject to site specification. Please see Sales Consultant for further details.






# HAMPSTEAD

FOUR BEDROOM DETACHED HOME







FIRST FLOOR

### THE HAMPSTEAD

#### **GROUND FLOOR**

1	Kitchen	12'3" × 10'9"	3.74 x 3.28 m
2	Dining	11'7" × 11'1"	3.53 x 3.37 m
3	Family	13'8" x 11'6"	4.16 x 3.50 m
4	Lounge	17'7" × 11'8"	5.35 x 3.56 m
5	Cloaks	5'8" x 3'7"	1.72 x 1.09 m
6	Utility	7'3" x 6'0"	2.20 x 1.83 m
7	Garage	16'10" x 15'2"	5.12 x 4.63 m

#### FIRST FLOOR

8	Bedroom 1	14'10" × 13'2"	4.51 x 4.01 m
9	En-suite 1	7'8" x 6'0"	2.34 x 1.83 m
10	Bedroom 2	10'11" × 10'2"	3.32 x 3.11 m
11	En-suite 2	7'7" × 4'6"	2.30 x 1.36 n
12	Bedroom 3	14'9" x 10'6"	4.49 x 3.21 m
13	Bedroom 4	11'3" x 9'9"	3.43 x 2.98 r
14	Study	11'3" × 7'9"	3.43 x 2.37 r
15	Bathroom	9'7" × 7'3"	2.91 x 2.20 r



Customers should note this illustration is an example of the Hampstead house type. All dimensions indicated are approximate and the furniture layout is for illustrative purposes only. Homes may be 'handed' (mirror image) versions of the illustrations, and may be detached, semi-detached or terraced. Materials used may differ from plot to plot including render and roof tile colours. Detailed plans and specifications are available for inspection for each plot at our Customer Experience Suite or Sales Centre during working hours and customers must check their individual specifications prior to making a reservation. Please note that the specification show in this plan may include optional upgrades from standard specification. Please speak with your Sales Consultant or visit MyRedrow for more information. 01597-06 EG\_HAMP\_DM.2

ov - oven ff - fridge freezer dw - dishwasher wm - washing machine space td - tumble dryer space



Denotes where dimensions are taken from. All wardrobes are subject to site specification. Please see Sales Consultant for further details.




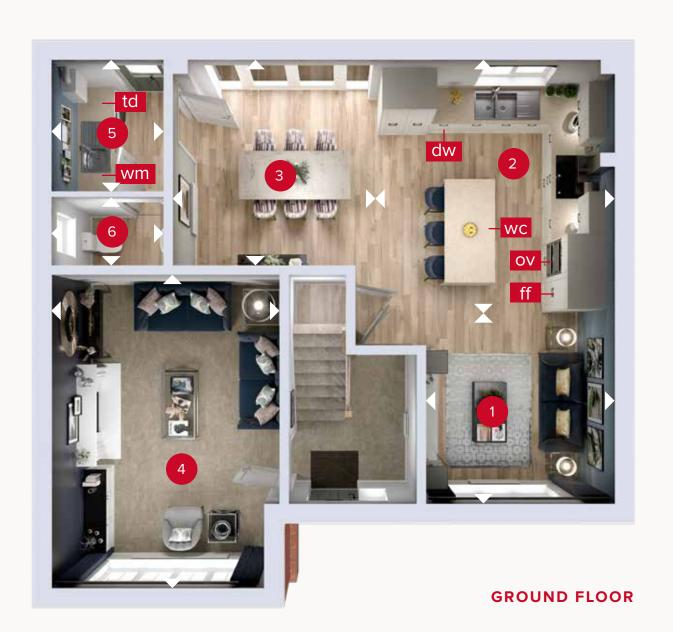



# HIGHGATE

FIVE BEDROOM DETACHED HOME











Customers should note this illustration is an example of the Highgate house type. All dimensions indicated are approximate and the furniture layout is for illustrative purposes only. Homes may be 'handed' (mirror image) versions of the illustrations, and may be detached, semi-detached or terraced. Materials used may differ from plot to plot including render and roof tile colours. Detailed plans and specifications are available for inspection for each plot at our Customer Experience Suite or Sales Centre during working hours and customers must check their individual specifications prior to making a reservation. Please note that the specification show in this plan may include optional upgrades from standard specification. Please speak with your Sales Consultant or visit MyRedrow for more information. 01597-06 EG\_HIG5\_DM.2

Denotes where dimensions are taken from. All wardrobes are subject to site specification. Please see Sales Consultant for further details.

ov - oven ff - fridge freezer dw - dishwasher space

wc - Wine cooler

wm - washing machine space td - tumble dryer space - Roof window

### THE HIGHGATE

#### **GROUND FLOOR**

1 Family	9'11" × 9'10"	3.02 x 3.00 m
2 Kitchen	13'7" x 12'0"	4.15 x 3.65 m
3 Dining	11'1" × 10'11"	3.37 x 3.34 m
4 Lounge	16'6" × 11'10"	5.03 x 3.62 m
5 Utility	7'2" x 5'11"	2.19 x 1.80 m
6 Cloaks	5'11" x 3'6"	1.80 x 1.06 m

#### FIRST FLOOR

7 Bedroom 1	13'6" x 12'1"	4.12 x 3.68 m
8 Dressing Room	12'1" × 7'8"	3.68 x 2.33 m
9 En-suite	10'6" x 6'3"	3.21 x 1.90 m
10 Bedroom 2	12'1" × 10'2"	3.67 x 3.10 m
11 Bedroom 3	11'2" × 10'1"	3.41 x 3.07 m
12 Bathroom	7'10" × 6'3"	2.39 x 1.90 m


#### **SECOND FLOOR**

	edroom 4/ Iedia Room	14'5" x 12'1"	4.41 x 3.68 m
<b>14</b> B	edroom 5	13'8" × 9'7"	4.16 x 2.92 m
<b>15</b> S	hower Room	8'4" x 4'6"	2.55 x 1.37 m
16 St	tore	8'8" × 4'3"	2.65 x 1.30 m



# SKILFUL EXECUTION

Quality is never an accident, it is always the result of high attention to detail, it represents the wise choice of many alternatives







#### KITCHEN & UTILITY

#### Kitchen Styles

A range of quality kitchen styles from Moores. Please see Sales Consultant for details.

#### Work Surfaces

Square Edged worktops. Refer to agreed group specifications – My Redrow for choices.

#### Upstand

Matching above worktops, with stainless Steel splashback behind Hob.

#### Bowl & Tap


Stainless steel 1 bowl with mixer tap to units (in housetypes under 1600sqft).

Double bowl sink with mixer tap to units (in housetypes over 1600sqft).

#### Appliances AEG

- Ceramic Hob
- Double oven
- Chimney extract
- Integrated fridge/freezer 50/50





#### INTERIOR

#### Walls

Crown Pale White paint finish.

#### Internal Doors

Internal moulded door.

#### Internal Door Furniture

Internal Door Furniture to be polished chrome effect door furniture from Carlisle Brass.

#### Architrave

Torus profile MDF, 69 x 14.5mm section size with satin white paint finish.

#### Skirting Boards

Torus profile MDF, 194 x 14.5mm section size with satin white paint finish.

#### Staircase

satin white paint finish complete with light ash hardwood, over 1,500sqft only). or similar, handrail.

#### Ceilings

Crown Pale White paint finish.

#### Central Heating

Air Source Heat Pumps.

Myson Premier round top radiators fitted as standard. Feature radiators fitted in selected house types – for more information please speak to our Sales Consultant.

#### Wardrobes

41mm Square plain spindles with 90mm square newels in Goodings wardrobe included to bedroom 1 (properties

#### **Phone Point**

Phone Point finishes to match electrical accessories in rooms.


#### TV Point

TV Point finishes to match electrical accessories in room.

#### Electrical Sockets & Switch Plates

BG white electrical switch and socket plates together with pendant and batten lighting points. Please refer to drawings for types and location details.

OUR LUXURY
SPECIFICATIONS
ARE CAREFULLY
CONSIDERED
AND BEAUTIFULLY
DESIGNED TO MAKE
THE MOST OF YOUR
NEW HOME



BATHROOM & CLOAKROOM

#### Bathroom, En-suite & Cloakroom

Geberit sanitaryware in white

#### Wall Tiles to Cloakroom, Bathroom & En-suite

Splash back to basin and full-height tiling around bath, if bath does not have a shower then half-height tiling only. Towel Rail 'Curved style' wet-feed towel warmers in Chrome finish to be installed in Bathrooms and all En-suites.

#### Shower over Bath

Shower valve & screen to be provided above the bath except when there is a separate shower enclosure within the bathroom.

Thermostatic shower valve (as development specification) above the bath including bath screen.

Low profile Tray Acrylic capped low profile shower tray.

Shower Screen Polished Chrome effect finish shower door.





#### **EXTERIOR**

#### Fascia & Soffit

uPVC fascia and vented soffit board, in white profile.

#### Rainwater System

Rainwater half-round gutters and downpipes to be finish in black for brick and render elevations as per group deals.

#### Windows

Sealed double-glazing uPVC windows in white finish with stainless steel easy-clean hinges. Obscure glazing Detached garages to receive double socket point and to be provided for all WC and Bathroom windows.

#### **External Doors**

GRP primed door with patterned glass. Style of door to be all as indicated on house plan, finished in solid colour externally and white finish internally. Frame to be uPVC. Rear steel door with patterned glass, finished internally and externally in white.

#### House Numeral

To front of property on numeral plaque from Bennetts to match the colour of the front door except when white when numeral to be black.

#### **External Lights**

Front lamp provided as standard position as indicated on plot specific drawings.

lighting pendant if access from plot is not through a communal courtyard. Doors Novofern Berwick style or similar steel up & over with window panels to top. Door & frame finish to be painted to match front door colour.

#### Door Bell

Black bell push with transformer.

#### Fencing

All plots to receive 1800mm high close board fencing where screen walls are not indicated. All plots to receive 1800mm high close board framed, ledged and braced gate.

## OUR COMMITMENT TO HOME-BUYERS

#### Customer charter

At Redrow, we're committed to delivering a quality service throughout the whole home-buying process and beyond. This Customer Charter sets out our commitment to you, our customer.

Full details of our services will be provided to you when you reserve your new Redrow home.

We will also comply with the requirements of the New Homes Quality Code, which is displayed in our

Customer Experience Suites and Sales Centres. A copy of the Code is also on our website at www.redrow.co.uk

- Please ask a Sales Consultant if you require a printed hard copy.
- We will provide you with full details and clear information about your chosen home.
- We will provide trained and knowledgeable staff to assist you in the home buying process.
- We will be available to answer any questions you may have and will provide you with any relevant contact details.
- We will ensure our services are accessible, meeting differing customer needs to ensure transparency and equality throughout every contact with us.
- We will assist you during the selection of Standard Choices and Optional Extras for your new home.
- We will provide you with health and safety advice to minimise the risk of danger during construction and in the use of your new home after you move in.
- We will provide you with reliable information about the Buildmark Cover, and any other cover from which you may benefit.

- We will keep you fully informed about the completion and occupation of your new home and offer you the ability to visit and view your new home with an accredited person before you move in.
- We will ensure that the functions and facilities of your home are demonstrated to you prior to moving in and that you have access to information to continue to assist with this once you move in.
- We will inform you about the after-sales service we provide. Our aim is to deal effectively and efficiently with both routine service matters and with any emergencies.
- •We will provide you with details of who to contact if you believe we have not satisfactorily fulfilled our Charter commitments.
- •We will always treat our customers with respect and civility and ask that you show our colleagues and working partners the same courtesy. Where necessary to protect our colleagues, we are within our rights to take action which may include limiting or ceasing communication.



# OUR REQUIREMENTS AS HOME-BUILDERS

# The New Homes Quality Code: Statement of Principles

This **Statement of Principles** (the core principles) sets out the main principles which registered developers agree to follow to benefit their customers.

#### 1. FAIRNESS

Treat customers fairly throughout the buying and after-sales process.

#### 2. SAFETY

Carry out and complete work in line with all regulations and requirements that apply to the new home, as set out by the Government, and have the necessary certificates from an appropriately approved body to show they have done this.

#### 3. QUALITY

Complete all work to a high standard in line with all building and other standards and regulations that apply, as well as to the specification for the new home, and make sure that completion does not take place until the new home is complete (see section 2 of this code).

#### 4. SERVICE

Have in place systems, processes and staff training to meet the customer service requirements of the code, and not use high-pressure selling techniques to influence a customer's decision to buy a new home.

#### 5. RESPONSIVENESS

Have in place a reliable after-sales service and effective complaints procedure to make sure responses to customer queries are clear, thorough and provided in good time.

#### 6. TRANSPARENCY

Provide clear and accurate information about buying the new home, including tenure and any costs the customer may have to pay in the future, such as ground rents and service charges.

#### 7. INDEPENDENCE

Make sure that customers know they should appoint independent legal advisers when buying a new home and that they have the right to ask for an independent pre-completion inspection before completion takes place.

#### 8. INCLUSIVITY

Take steps to identify and provide appropriate support to vulnerable customers and make sure the code is available to all customers, including in appropriate formats and languages.

#### 9. SECURITY

Make sure there are reasonable financial arrangements in place, through insurance or otherwise, to meet all their obligations under the code, including repaying deposits when they are due and any financial awards made by the New Homes Ombudsman Service.

#### 10. COMPLIANCE

Meet the requirements of the code and the New Homes Ombudsman Service.









# MILLVIEW PARK

CHURCH STREET, BOCKING, BRAINTREE CM7 5LH

Discover a better way to live redrow.co.uk