

DOVECOTE GRANGE

NOTTINGHAM





DISCOVER A BETTER WAY TO LIVE

Life is not just about waking up in a beautiful home. It's about everything that goes with it. From stunning open plan kitchens and entertaining spaces, to places that make the most of the outdoors through to our outstanding customer experiences. Welcome to a better way of living.






BETTER BY DESIGN

Imagine how much better life would be, with a little more thought and a lot more space. Waking up in a home full of unique character where everything feels carefully considered inside and out. A place where you can relax, think, breathe, work and play in beautifully designed spaces. With Redrow, it's the level of care we bring, that makes all the difference.

BETTERPLACES

Picture yourself in a peaceful setting where nature is just a short walk away. Where there's a feeling of tranquility as you enjoy a new, relaxed lifestyle, away from the hustle and bustle. A place where there's a sense of community, of living life at your own pace amongst beautiful street scenes and green open spaces where neighbours and dog walkers meet. That's what sets your new neighbourhood apart.





BETTEREXPERIENCES

There's a better way to move home and it's with Redrow. It starts with managing your appointments and completing your reservation online. From there, you'll get to know your home and neighbours with a home preview and welcome party. Once you're in your home our home owner support section of My Redrow will help you get settled.





AN INSPIRED **NEW HOME**

Explore what makes this collection so unique

We're dedicated to designing and building homes with character that people are proud to live in. Inspired by the past but designed for the future, this collection offers the best of both worlds.

WHAT MAKES THIS COLLECTION SO UNIQUE?

Our aim has always been to build homes of the highest quality, reflecting the craftsmanship and details associated with the Arts and Crafts movement. It's this combined with the modern, high

Every inch of our homes has been carefully considered, from features such as traditional porches supported by timber posts with gallows brackets to brick plinths that run around the property. These features end interiors we pride ourselves add grandeur and depth to the winning collection so enviable. anchoring effect.












ENJOY THE AREA

Located on the edges of one of the East Midlands most vibrant cities, these exciting new homes in Fairham also boast enviable transport and travel links.

Discover stylish and sophisticated 3, 4 and 5-bedroom homes from Redrow's award-winning Heritage Collection, influenced by the finery of the late 19th and early 20th centuries' Arts and Crafts movement, but with plenty of contemporary touches to satisfy the demands of modern lifestyles too. Dovecote Grange, with a selection of new homes near Barton, truly is a development to aspire to.

Dovecote Grange's excellent travel connections will mean shopping is always straightforward here in the all-new community of Fairham. Within a 20-minute drive of home you'll find a selection of supermarkets, with two convenience stores within a 10-minute drive, plus a post office and two pharmacies located around 2 miles away. For more comprehensive bouts of retail therapy, nearby Nottingham has much to offer, with its Victoria Centre, Riverside and Castle retail parks, and city centre home to hundreds of shops, from household name stores to independent boutiques.






ENJOY AN ACTIVE LIFESTYLE

Sports fans will be spoilt for choice, with Nottingham Forest and Notts County football clubs and Trent Bridge Cricket Ground among the attractions, while Nottingham Castle and Cathedral are well worth a visit for those seeking history. Rushcliffe Country Park and Attenborough Nature Reserve, meanwhile, offer scenic opportunities to explore the great outdoors.

OPPORTUNITIES FOR LEARNING

These new homes are also ideal for young families. Parents will find an excellent selection of schools for all ages located within easy reach.





GETTING AROUND

while commuters can take advantage of the Fairham development's proximity to the M1 motorway for straightforward travel to Sheffield, Leeds, Leicester and London, with nearby East Midlands Parkway railway station also offering services to Sheffield, Leicester and London St Pancras.

WE PUT MORE IN

At Redrow we work hard to contribute to the existing facilities and create new ones, to dovetail our development into the local community. Below are some of the community benefits installed at **Dovecote Grange.**





SO YOU GET MORE OUT

- → Public Green Spaces
- → Cycleways & Footpaths

EXPLORE DOVECOTE GRANGE



KEY -

























LEAMINGTON LIFESTYLE

HARLECH 4 BEDROOM DETACHED HOME





AFFORDABLE HOUSING

- First Homes

- Affordable Rent

___ - Affordable - Tenure TBC

V - Visitor Parking

BCP - Bin Collection Point **LAP** - Local Area of Play

POS - Public Open Space

This plan and the location of affordable homes is indicative and is intended for guidance only and does not form part of any contract or agreement, nor does it show ownership boundaries, easements or wayleaves and is subject to change. For specific details, other than general site layout, please liaise directly with our Sales Consultant.

THINK - 01378-05











LETCHWORTH

THREE BEDROOM SEMI-DETACHED HOME







GROUND FLOOR FIRST FLOOR

THE LETCHWORTH SEMI

GROUND FLOOR

1	Kitchen/Dining	18'1" x 11'5"	5.50 x 3.48 m
2	Lounge	16'1" × 11'0"	4.89 x 3.35 m
3	Cloaks	6'5" × 2'11"	1.94 x 0.90 m

FIRST FLOOR

4	Bedroom 1	11'5" × 11'1"	3.47 x 3.38 m
5	En-suite	7'5'' × 4'1"	2.26 x 1.25 m
6	Bedroom 2	11'10" × 9'3"	3.62 x 2.81 m
	Bedroom 3	8'8" × 8'7"	2.64 x 2.61 m
8	Bathroom	6'8" x 5'7"	2.03 x 1.71 m



Customers should note this illustration is an example of the Letchworth house type. All dimensions indicated are approximate and the furniture layout is for illustrative purposes only. Homes may be 'handed' (mirror image) versions of the illustrations, and may be detached, semi-detached or terraced. Materials used may differ from plot to plot including render and roof tile colours. Detailed plans and specifications are available for inspection for each plot at our Customer Experience Suite or Sales Centre during working hours and customers must check their individual specifications prior to making a reservation. Please note that the specification show in this plan may include optional upgrades from standard specification. Please speak with your Sales Consultant or visit MyRedrow for more information. EG_LETC_SM.2

ov - oven ff - fridge freezer

dw - dishwasher

wm - washing machine space td - tumble dryer space



Denotes where dimensions are taken from. All wardrobes are subject to site specification. Please see Sales Consultant for further details.







THE AMBERLEY

THREE BEDROOM DETACHED HOME







GROUND FLOOR

FIRST FLOOR

THE AMBERLEY

GROUND FLOOR

1 Kitchen/Dining	18'9" x 11'1"	5.70 x 3.37 m
2 Lounge	18'9" × 11'3"	5.70 x 3.43 m
3 Utility	6'10" × 6'0"	2.09 x 1.82 m
4 Cloaks	4'11" × 3'7"	1.50 x 1.10 m

FIRST FLOOR

5	Bedroom 1	11'4" × 10'6"	3.46 x 3.20 m
6	En-suite	7'9" x 5'6"	2.36 x 1.69 m
7	Bedroom 2	11'3" × 9'11"	3.43 x 3.02 m
8	Bedroom 3	11'3" x 8'6"	3.43 x 2.60 m
9	Bathroom	6'10" x 6'5"	2.09 x 1.95 m



Customers should note this illustration is an example of the Amberley house type. All dimensions indicated are approximate and the furniture layout is for illustrative purposes only. Homes may be 'handed' (mirror image) versions of the illustrations, and may be detached, semi-detached or terraced. Materials used may differ from plot to plot including render and roof tile colours. Detailed plans and specifications are available for inspection for each plot at our Customer Experience Suite or Sales Centre during working hours and customers must check their individual specifications prior to making a reservation. Please note that the specification show in this plan may include optional upgrades from standard specification. Please speak with your Sales Consultant or visit MyRedrow for more information. EG_AMBY_DM.2

ov - oven ff - fridge freezer dw - dishwasher wm - washing machine space td - tumble dryer space



Denotes where dimensions are taken from. All wardrobes are subject to site specification. Please see Sales Consultant for further details.





HOUGHTON

THREE BEDROOM DETACHED HOME



THE HOUGHTON


GROUND FLOOR

1 Kitchen/ 18'7" x 11'2" 5.70 x 3.40 m Dining/
2 Lounge 18'7" x 11'2" 5.70 x 3.40 m

3 Utility 6'9" x 5'9" 2.10 x 1.80 m 4 Cloaks 4'9" x 3'6 1.50 x 1.10 m

FIRST FLOOR

5 Bedroom 1 11'5" x 10'5" 3.50 x 3.20 m
6 En-suite 7'9" x 5'6" 2.40 x 1.70 m
7 Bedroom 2 9'8" x 9'2" 3.00 x 2.80 m
8 Bedroom 3 11'2" x 8'5" 3.40 x 2.60 m
9 Bathroom 6'9" x 6'2" 2.10 x 1.90 m



GROUND FLOOR

FIRST FLOOR



Customers should note this illustration is an example of the Houghton house type. All dimensions indicated are approximate and the furniture layout is for illustrative purposes only. Homes may be 'handed' (mirror image) versions of the illustrations, and may be detached, semi-detached or terraced. Materials used may differ from plot to plot including render and roof tile colours. Detailed plans and specifications are available for inspection for each plot at our Customer Experience Suite or Sales Centre during working hours and customers must check their individual specifications prior to making a reservation. Please note that the specification show in this plan may include optional upgrades from standard specification. Please speak with your Sales Consultant or visit MyRedrow for more information. 01387-08 EG_HOUG_DM.1

ov - oven ff - fridge freezer dw - dishwasher wm - washing machine space td - tumble dryer space



Denotes where dimensions are taken from. All wardrobes are subject to site specification. Please see Sales Consultant for further details.







LEAMINGTON LIFESTYLE

THREE BEDROOM DETACHED HOME







THE LEAMINGTON LIFESTYLE

GROUND FLOOR

1 Kitchen/Dining/ Family	25'0" x 12'8"	7.62 x 3.87 m
2 Lounge	17'9" x 11'8"	5.42 x 3.57 m
3 Cloaks	6'6" x 5'11"	1.99 x 1.80 m
4 Utility	6'1" × 5'11"	1.85 x 1.80 m

FIRST FLOOR

5	Bedroom 1	13'5" x 11'8"	4.09 x 3.57 m
6	En-suite 1	9'3" × 7'9"	2.83 x 2.37 m
7	Wardrobe	8'2" x 5'5"	2.49 x 1.65 m
8	Bedroom 2	11'5" × 11'0"	3.49 x 3.35 m
9	En-suite 2	8'1" x 4'2"	2.46 x 1.26 m
10	Bedroom 3	13'6" x 9'3"	4.13 x 2.83 m
11	En-suite 3	9'3" x 6'0"	2.83 x 1.83 m

GROUND FLOOR FIRST FLOOR



Customers should note this illustration is an example of the Leamington Lifestyle house type. All dimensions indicated are approximate and the furniture layout is for illustrative purposes only. Homes may be 'handed' (mirror image) versions of the illustrations, and may be detached, semi-detached or terraced. Materials used may differ from plot to plot including render and roof tile colours. Detailed plans and specifications are available for inspection for each plot at our Customer Experience Suite or Sales Centre during working hours and customers must check their individual specifications prior to making a reservation. Please note that the specification show in this plan may include optional upgrades from standard specification. Please speak with your Sales Consultant or visit MyRedrow for more information. EG_LEAMQ_DM.2

ov - oven ff - fridge freezer dw - dishwasher wm - washing machine space td - tumble dryer space



Denotes where dimensions are taken from. All wardrobes are subject to site specification. Please see Sales Consultant for further details.




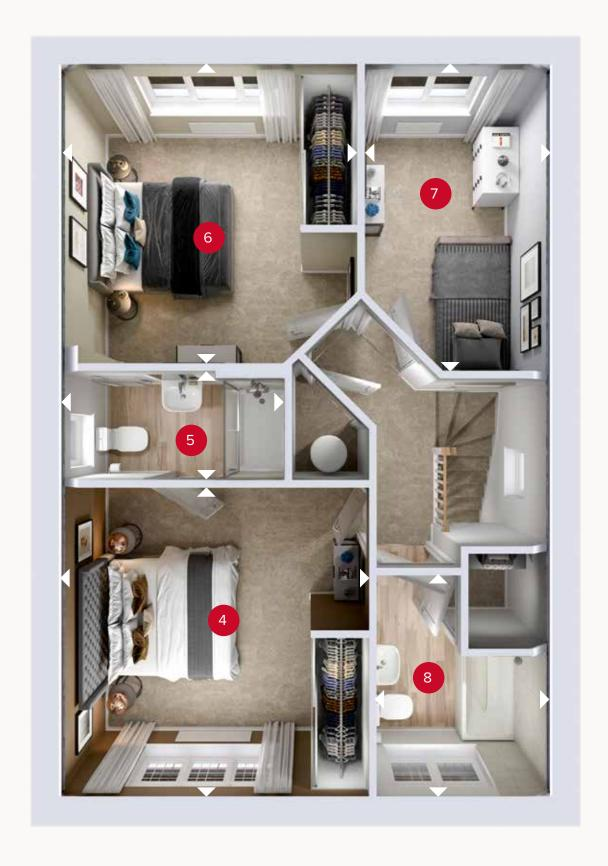


THEWARWICK

THREE BEDROOM DETACHED HOME







THE WARWICK

GROUND FLOOR

1 Lounge	15'7" × 11'6"	4.75 × 3.49
2 Kitchen/	18'9" x 12'3"	5.70 × 3.73
Dining		

3 Cloaks 5'7" x 3'2" 1.70 x 0.98 m

FIRST FLOOR

4 Bedroom 1	12'0" × 11'8"	3.66 x 3.56 m
5 En-suite	8'3" x 4'2"	2.51 x 1.27 m
6 Bedroom 2	11'6" × 11'3"	3.50 x 3.42 m
7 Bedroom 3	12'4" × 7'2"	3.75 x 2.19 m
8 Bathroom	8'9" x 6'9"	2.66 x 2.05 m

GROUND FLOOR FIRST FLOOR



Customers should note this illustration is an example of the Warwick house type. All dimensions indicated are approximate and the furniture layout is for illustrative purposes only. Homes may be 'handed' (mirror image) versions of the illustrations, and may be detached, semi-detached or terraced. Materials used may differ from plot to plot including render and roof tile colours. Detailed plans and specifications are available for inspection for each plot at our Customer Experience Suite or Sales Centre during working hours and customers must check their individual specifications prior to making a reservation. Please note that the specification show in this plan may include optional upgrades from standard specification. Please speak with your Sales Consultant or visit MyRedrow for more information. EG_WARW_DM.2

ov - oven ff - fridge freezer dw - dishwasher wd - washer dryer space



Denotes where dimensions are taken from. All wardrobes are subject to site specification. Please see Sales Consultant for further details.



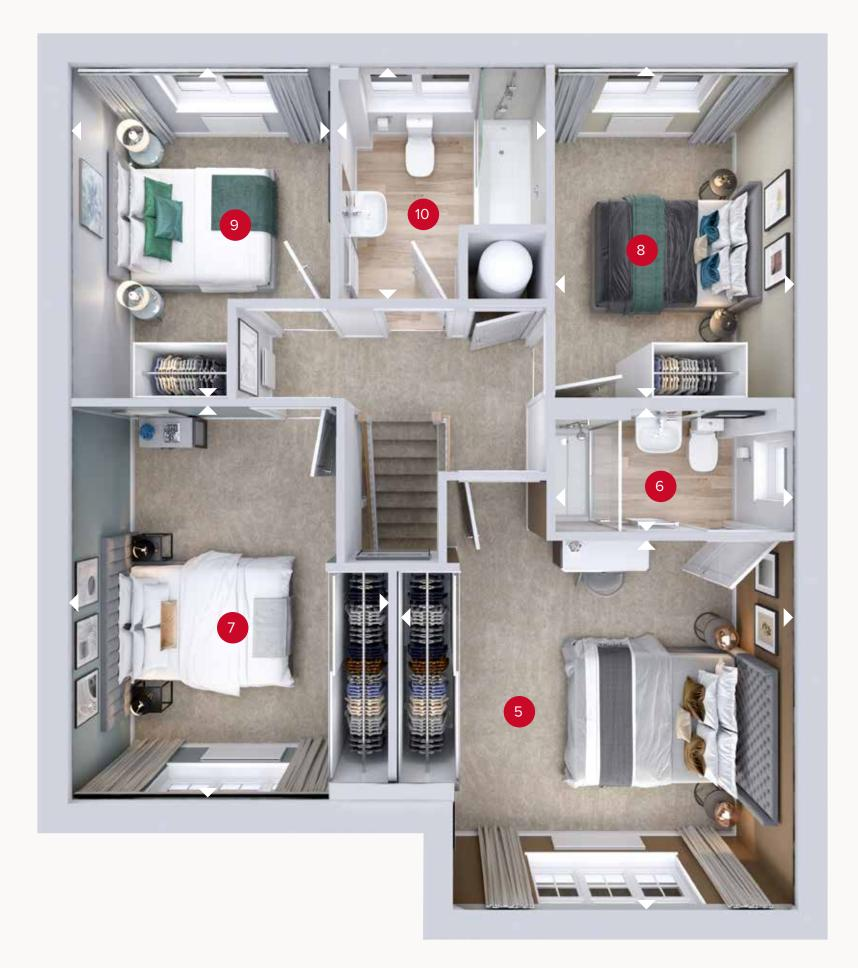


CAMBRIDGE

FOUR BEDROOM DETACHED HOME







GROUND FLOOR

FIRST FLOOR

THE CAMBRIDGE

GROUND FLOOR

1	Kitchen/Dining/	25'0" × 12'8"	7.62 x 3.87 m
	Family		
2	Lounge	16'3" x 11'8"	4.95 x 3.57 m
3	Utility	6'1" x 5'11"	1.85 x 1.80 m
	Clooks	6'6" × F'11"	100 v 100 m

FIRST FLOOR

5	Bedroom 1	13'8" x 12'11"	4.16 x 3.94 m
6	En-suite	8'2" x 4'3"	2.49 x 1.30 m
7	Bedroom 2	13'8" x 11'0"	4.17 x 3.36 m
8	Bedroom 3	11'7" × 8'2"	3.52 x 2.49 m
9	Bedroom 4	11'9" × 9'1"	3.58 x 2.76 m
10	Bathroom	8'4" × 7'2"	2.53 x 2.19 m



Customers should note this illustration is an example of the Cambridge house type. All dimensions indicated are approximate and the furniture layout is for illustrative purposes only. Homes may be 'handed' (mirror image) versions of the illustrations, and may be detached, semi-detached or terraced. Materials used may differ from plot to plot including render and roof tile colours. Detailed plans and specifications are available for inspection for each plot at our Customer Experience Suite or Sales Centre during working hours and customers must check their individual specifications prior to making a reservation. Please note that the specification show in this plan may include optional upgrades from standard specification. Please speak with your Sales Consultant or visit MyRedrow for more information. EG_CAMB_DM.2

ff - fridge freezer dw - dishwasher wm - washing machine space td - tumble dryer space



Denotes where dimensions are taken from. All wardrobes are subject to site specification. Please see Sales Consultant for further details.






HARLECH

FOUR BEDROOM DETACHED HOME



ff ov 2







GROUND FLOOR FIRST FLOOR

THE HARLECH

GROUND FLOOR

1	Lounge	17'7" × 10'8"	5.40 x 3.30m
2	Kitchen/ Dining/	14'7" × 12'1"	4.50 x 3.70 m
3	Family/ Study	12'1" x 8'5"	3.70 x 2.60 m
4	Utility	5'2" x 4'9"	1.60 x 1.50 m
5	Cloaks	E'0" v 2'2	160 v 100 m

FIRST FLOOR

6	Bedroom 1	12'5" × 9'5"	3.80 x 2.90 m
7	En-suite	6'9" x 4'6"	2.10 x 1.40 m
8	Bedroom 2	11'8" x 8'9"	3.60 x 2.70 m
9	Bedroom 3	10'5" x 8'2"	3.20 x 2.50 m
10	Bedroom 4	9'2" x 8'9"	2.80 x 2.70 m
11	Bathroom	7'9" × 5'6"	2.40 x 1.70 m



Customers should note this illustration is an example of the Harlech house type. All dimensions indicated are approximate and the furniture layout is for illustrative purposes only. Homes may be 'handed' (mirror image) versions of the illustrations, and may be detached, semi-detached or terraced. Materials used may differ from plot to plot including render and roof tile colours. Detailed plans and specifications are available for inspection for each plot at our Customer Experience Suite or Sales Centre during working hours and customers must check their individual specifications prior to making a reservation. Please note that the specification show in this plan may include optional upgrades from standard specification. Please speak with your Sales Consultant or visit MyRedrow for more information. 01387-08 EG_HARL_DM.1

ov - oven ff - fridge freezer dw - dishwasher wm - washing machine space td - tumble dryer space



Denotes where dimensions are taken from. All wardrobes are subject to site specification. Please see Sales Consultant for further details.



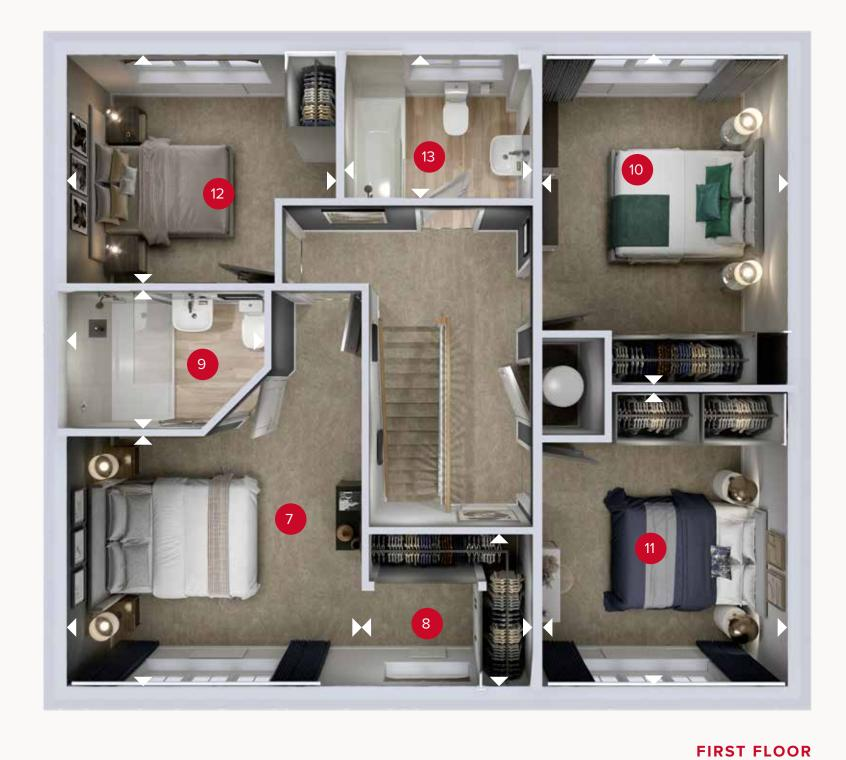


HARROGATE

FOUR BEDROOM DETACHED HOME







THE HARROGATE

GROUND FLOOR

1 Lounge	15'4" × 12'0"	4.68 x 3.65 m
2 Kitchen	12'5" × 10'1"	3.79 x 3.09 m
3 Dining	13'1" x 10'3"	4.00 x 3.13 m
4 Family	13'8" × 10'1"	4.17 × 3.08 m
5 Cloaks	5'8" x 3'7"	1.73 × 1.09 m
6 Utility	6'5" x 5'8"	1.94 x 1.73 m

FIRST FLOOR

7	Bedroom 1	12'2" × 10'10"	3.72 × 3.30
8	Dressing	6'10" x 6'5"	2.09 x 1.96
9	En-suite	8'1" × 5'6"	2.47 × 1.69 r
10	Bedroom 2	13'8" × 10'0"	4.18 x 3.05 r
11	Bedroom 3	12'1" × 10'0"	3.69 x 3.05
12	Bedroom 4	11'2" × 9'2"	3.40 × 2.79
13	Bathroom	7'7" x 5'9"	2.31 x 1.76 m



Customers should note this illustration is an example of the Harrogate house type. All dimensions indicated are approximate and the furniture layout is for illustrative purposes only. Homes may be 'handed' (mirror image) versions of the illustrations, and may be detached, semi-detached or terraced. Materials used may differ from plot to plot including render and roof tile colours. Detailed plans and specifications are available for inspection for each plot at our Customer Experience Suite or Sales Centre during working hours and customers must check their individual specifications prior to making a reservation. Please note that the specification show in this plan may include optional upgrades from standard specification. Please speak with your Sales Consultant or visit MyRedrow for more information. EG_HARR_DM.2

wm - washing machine space ff - fridge freezer td - tumble dryer space dw - dishwasher wc - wine cooler

Denotes where dimensions are taken from. All wardrobes are subject to site specification. Please see Sales Consultant for further details.



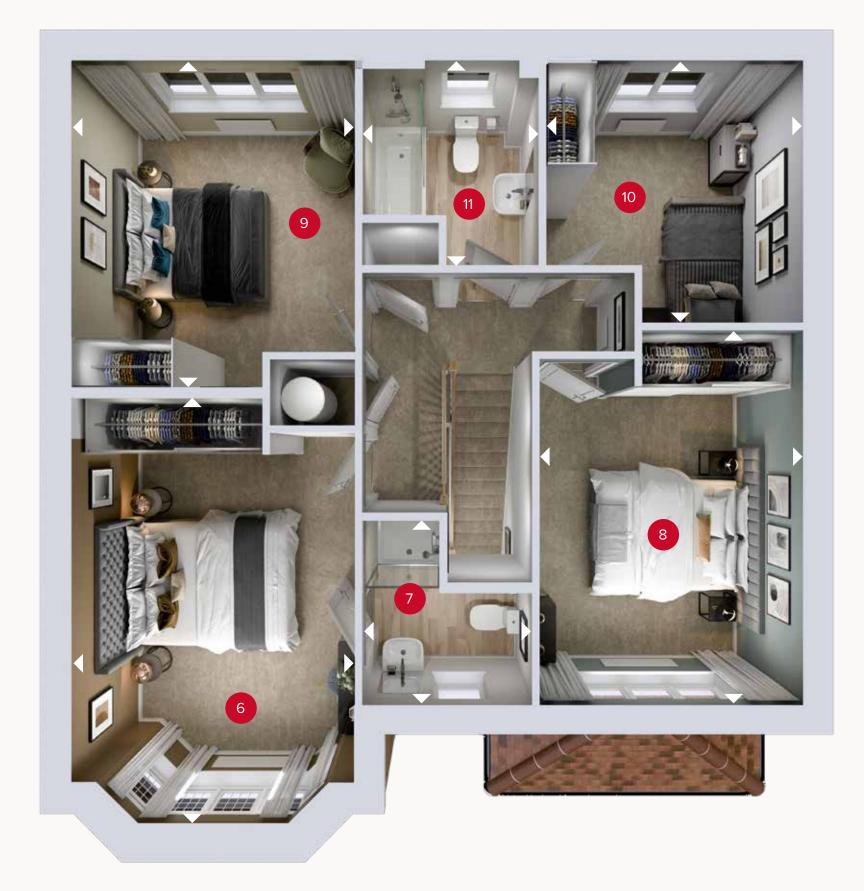


OXFORD

FOUR BEDROOM DETACHED HOME







THE OXFORD

GROUND FLOOR

1	Lounge	15'11" × 10'7"	4.85 x 3.23 n
2	Kitchen/ Dining	21'5" x 12'9"	6.53 x 3.88 n
3	Utility	6'7" x 5'10"	2.01 x 1.78 m
4	Cloaks	5'10" x 3'0"	1.78 × 0.92 m
5	Garage	19'4" x 9'8"	5.89 x 2.94 r

FIRST FLOOR

6 Bedroom 1	16'5" × 10'7"	5.01 x 3.23 m
7 En-suite	7'2" × 6'6"	2.19 x 1.98 m
8 Bedroom 2	14'7" × 9'11"	4.45 x 3.02 m
9 Bedroom 3	12'3" × 10'7"	3.75 x 3.23 m
10 Bedroom 4	9'9" x 9'9"	2.96 x 2.96 m
11 Bathroom	7'7" x 6'8"	2.30 x 2.04 m

GROUND FLOOR FIRST FLOOR



Customers should note this illustration is an example of the Oxford house type. All dimensions indicated are approximate and the furniture layout is for illustrative purposes only. Homes may be 'handed' (mirror image) versions of the illustrations, and may be detached, semi-detached or terraced. Materials used may differ from plot to plot including render and roof tile colours. Detailed plans and specifications are available for inspection for each plot at our Customer Experience Suite or Sales Centre during working hours and customers must check their individual specifications prior to making a reservation. Please note that the specification show in this plan may include optional upgrades from standard specification. Please speak with your Sales Consultant or visit MyRedrow for more information. EG_OXFO_DM.3

ov - oven ff - fridge freezer dw - dishwasher wm - washing machine space td - tumble dryer space



Denotes where dimensions are taken from. All wardrobes are subject to site specification. Please see Sales Consultant for further details.






HIGHGATE

FIVE BEDROOM DETACHED HOME











Customers should note this illustration is an example of the Highgate house type. All dimensions indicated are approximate and the furniture layout is for illustrative purposes only. Homes may be 'handed' (mirror image) versions of the illustrations, and may be detached, semi-detached or terraced. Materials used may differ from plot to plot including render and roof tile colours. Detailed plans and specifications are available for inspection for each plot at our Customer Experience Suite or Sales Centre during working hours and customers must check their individual specifications prior to making a reservation. Please note that the specification show in this plan may include optional upgrades from standard specification. Please speak with your Sales Consultant or visit MyRedrow for more information. EG_HIG5_DM.2

wm - washing machine space ff - fridge freezer dw - dishwasher space 💢 - Roof window

wc - Wine cooler

td - tumble dryer space

THE HIGHGATE

GROUND FLOOR

1	Family	9'11" × 9'10"	3.02 x 3.00 m
2	Kitchen	13'7" × 12'0"	4.15 x 3.65 m
3	Dining	11'1" × 10'11"	3.37 x 3.34 m
4	Lounge	16'6" × 11'10"	5.03 x 3.62 m
5	Utility	7'2" x 5'11"	2.19 x 1.80 m
6	Cloaks	5'11" x 3'6"	1.80 x 1.06 m

FIRST FLOOR

7 Bedroom 1	13'6" x 12'1"	4.12 x 3.68 m
8 Dressing Room	12'1" × 7'8"	3.68 x 2.33 m
9 En-suite	10'6" x 6'3"	3.21 x 1.90 m
10 Bedroom 2	12'1" × 10'2"	3.67 x 3.10 m
11 Bedroom 3	11'2" × 10'1"	3.41 x 3.07 m
12 Bathroom	7'10" × 6'3"	2.39 x 1.90 m

SECOND FLOOR


13 Bedroom 4/ Media Room	14'5" × 12'1"	4.41 x 3.68 m
14 Bedroom 5	13'8" x 9'7"	4.16 x 2.92 m
15 Shower Room	8'4" × 4'6"	2.55 x 1.37 m
16 Store	8'8" × 4'3"	2.65 x 1.30 m



Denotes where dimensions are taken from. All wardrobes are subject to site specification. Please see Sales Consultant for further details.

SKILFUL EXECUTION

Quality is never an accident, it is always the result of high attention to detail, it represents the wise choice of many alternatives







KITCHEN & UTILITY

Kitchen Styles

A range of quality kitchen styles from Moores. Please see Sales Consultant for details.

Work Surfaces

Square Edged worktops. Refer to agreed group specifications – My Redrow for choices.

Upstand

Matching above worktops, with stainless Steel splashback behind Hob.


Bowl & Tap

Stainless steel 1 and a half bowl with mixer tap to units (in housetypes under 1600sqft). Double bowl sink with mixer tap to units (in housetypes over 1600sqft).

Appliances AEG

- AEG Electric Hob
- AEG Double oven
- Electrolux Chimney extract
- Zanussi Integrated fridge/freezer 50/50
- Electrolux integrated fridge/freezer





INTERIOR

Walls

Crown Pale Cashew paint finish.

Ceilings

Crown White paint finish.

Internal Doors

Internal moulded door.

Internal Door Furniture

Internal Door Furniture to be polished chrome effect door furniture from Carlisle Brass.

Architrave

Torus profile MDF, 69 x 14.5mm section size with satin white paint finish.

Skirting Boards

Torus profile MDF, 194 x 14.5mm section size with satin white paint finish.

Staircase

41mm Square plain spindles with 90mm square newels in Phone Point finishes to match electrical accessories satin white paint finish complete with light ash hardwood, in rooms. or similar, handrail.

Central Heating

Air Source Heat Pump provided hot water for underfloor heating to Ground floor and radiators upstairs.

Air Source Heat Pump

Valliant arotherm monobloc

Radiators

Myson Premier round top radiators fitted as standard. Feature radiators fitted in selected house types – for more information please speak to our Sales Consultant.

Wardrobes

Hammonds wardrobes to all bedrooms are available as an optional upgrade – refer to My Redrow.

Phone Point


TV Point

TV Point finishes to match electrical accessories in room.

Electrical Sockets & Switch Plates

BG white electrical switch and socket plates together with pendant and batten lighting points. Please refer to drawings for types and location details.

OUR LUXURY
SPECIFICATIONS
ARE CAREFULLY
CONSIDERED
AND BEAUTIFULLY
DESIGNED TO MAKE
THE MOST OF YOUR
NEW HOME



BATHROOM & CLOAKROOM

Bathroom, En-suite & Cloakroom

Sanitaryware Ideal Standard in White finish.

Wall Tiles to Cloakroom, Bathroom & En-suite

Splash back to basin and full-height tiling around bath, if bath does not have a shower then half-height tiling only. Dual fuel towel warmer 'curved style' in chrome finish to be installed in Bathrooms and all En-suites.

Shower over Bath

Shower valve & screen to be provided above the bath except when there is a separate shower enclosure within the bathroom.

Thermostatic shower valve (as development specification) above the bath including bath screen.

Low profile Tray Acrylic capped low profile shower tray.

Shower Screen Polished Chrome effect finish shower door.





EXTERIOR

Fascia & Soffit

uPVC fascia and vented soffit board, in white profile.

Rainwater System

Rainwater half-round gutters and downpipes to be finish in black for brick and render elevations as per group deals.

Windows

Sealed double-glazing uPVC windows in white finish with stainless steel easy-clean hinges. Obscure glazing Front Quality turf to front garden with planting where to be provided for all WC and Bathroom windows.

External Doors

GRP primed door with patterned glass. Style of door to be all as indicated on house plan, finished in solid colour externally and white finish internally. Frame to be uPVC. Rear steel door with patterned glass, finished internally and externally in white.

House Numeral

To front of property on numeral plaque from Bennetts to match the colour of the front door except when white when numeral to be black.

External Lights

Front lamp provided as standard position as indicated on plot specific drawings.

applicable, refer to landscaping layout for details. Rear Gardens topsoil in accord with NHBC requirements.

Garage

Detached garages to receive double socket point and lighting pendant if access from plot is not through a communal courtyard. Doors Hormann or similar steel up & over with window panels to top. Door & frame finish to be painted to match front door colour.

Door Bell

Black bell push with transformer.

Fencing

All plots to receive 1800mm high close board fencing where screen walls are not indicated. All plots to receive 1800mm high close board framed, ledged and braced gate.

OUR COMMITMENT TO HOME-BUYERS

Customer charter

At Redrow, we're committed to delivering a quality service throughout the whole home-buying process and beyond. This Customer Charter sets out our commitment to you, our customer.

Full details of our services will be provided to you when you reserve your new Redrow home.

We will also comply with the requirements of the New Homes Quality Code, which is displayed in our

Customer Experience Suites and Sales Centres. A copy of the Code is also on our website at www.redrow.co.uk

- Please ask a Sales Consultant if you require a printed hard copy.
- We will provide you with full details and clear information about your chosen home.
- We will provide trained and knowledgeable staff to assist you in the home buying process.
- We will be available to answer any questions you may have and will provide you with any relevant contact details.
- We will ensure our services are accessible, meeting differing customer needs to ensure transparency and equality throughout every contact with us.
- We will assist you during the selection of Standard Choices and Optional Extras for your new home.
- We will provide you with health and safety advice to minimise the risk of danger during construction and in the use of your new home after you move in.
- We will provide you with reliable information about the Buildmark Cover, and any other cover from which you may benefit.

- We will keep you fully informed about the completion and occupation of your new home and offer you the ability to visit and view your new home with an accredited person before you move in.
- We will ensure that the functions and facilities of your home are demonstrated to you prior to moving in and that you have access to information to continue to assist with this once you move in.
- •We will inform you about the after-sales service we provide. Our aim is to deal effectively and efficiently with both routine service matters and with any emergencies.
- •We will provide you with details of who to contact if you believe we have not satisfactorily fulfilled our Charter commitments.
- •We will always treat our customers with respect and civility and ask that you show our colleagues and working partners the same courtesy. Where necessary to protect our colleagues, we are within our rights to take action which may include limiting or ceasing communication.



OUR REQUIREMENTS AS HOME-BUILDERS

The New Homes Quality Code: Statement of Principles

This **Statement of Principles** (the core principles) sets out the main principles which registered developers agree to follow to benefit their customers.

1. FAIRNESS

Treat customers fairly throughout the buying and after-sales process.

2. SAFETY

Carry out and complete work in line with all regulations and requirements that apply to the new home, as set out by the Government, and have the necessary certificates from an appropriately approved body to show they have done this.

3. QUALITY

Complete all work to a high standard in line with all building and other standards and regulations that apply, as well as to the specification for the new home, and make sure that completion does not take place until the new home is complete (see section 2 of this code).

4. SERVICE

Have in place systems, processes and staff training to meet the customer service requirements of the code, and not use high-pressure selling techniques to influence a customer's decision to buy a new home.

5. RESPONSIVENESS

Have in place a reliable after-sales service and effective complaints procedure to make sure responses to customer queries are clear, thorough and provided in good time.

6. TRANSPARENCY

Provide clear and accurate information about buying the new home, including tenure and any costs the customer may have to pay in the future, such as ground rents and service charges.

7. INDEPENDENCE

Make sure that customers know they should appoint independent legal advisers when buying a new home and that they have the right to ask for an independent pre-completion inspection before completion takes place.

8. INCLUSIVITY

Take steps to identify and provide appropriate support to vulnerable customers and make sure the code is available to all customers, including in appropriate formats and languages.

9. SECURITY

Make sure there are reasonable financial arrangements in place, through insurance or otherwise, to meet all their obligations under the code, including repaying deposits when they are due and any financial awards made by the New Homes Ombudsman Service.

10. COMPLIANCE

Meet the requirements of the code and the New Homes Ombudsman Service.







DOVECOTE GRANGE

Nottingham Road, Fairham, Nottingham, Nottinghamshire NG11 0AB

Discover a better way to live redrow.co.uk