


# HOPLANDS

House specification for homes over 1600 sq ft







#### INTERIOR

#### Walls

Crown White emulsion paint finish. See Sales Consultant for details.

#### Ceilings

Crown white emulsion paint finish. See Sales Consultant for details.

#### **Internal Doors**

"Cambridge" 2 panel internal moulded door.

#### Internal Door Furniture

Polished chrome effect door furniture.

#### TV Point

Located as follows: one in lounge, one in bedroom and one in family room. (If applicable).
See layout for details.

#### **Phone Point**

1 point in the lounge. Fittings to match electrical accessories as indicated on the drawings.
Refer to Sales Consultant for details.

#### Central Heating

Full gas central heating with energy efficient wall mounted boiler/combi boiler. Housetype specific, please see Sales Consultant for more details and location.

#### Radiators

Myson radiators.

#### Wardrobes

Choices of fitted wardrobes to Bedroom 1. Refer to Sales Consultant for details. Subject to build stage.

#### Electrical Sockets / Switch plates

Low profile white electrical switch and socket plates together with pendant and batten lighting points.





### KITCHEN & UTILITY

#### Kitchen Styles

Exclusive kitchen designs. Please see latest kitchen styles offered on My Redrow or Sales Consultant for details. Subject to build stage.

#### Upstand

To match above worktops with stainless steel splashback behind hob.

#### Under wall unit

LED downlights provided (where shown on kitchen layout). See drawings for details

#### Sink

Kitchen stainless steel double bowl sink with mixer tap. Single bowl sink to utility room. Please refer to drawing for details.


#### Appliances AEG / Electrolux / Zanussi

Hob 90cm ceramic with 6 ring burner Double oven

90cm chimney extract

Two integrated 50/50 fridge/freezers.

OUR LUXURY
SPECIFICATIONS
ARE CAREFULLY
CONSIDERED
AND BEAUTIFULLY
DESIGNED TO MAKE
THE MOST OF YOUR
NEW HOME



BATHROOM, EN-SUITE & CLOAKROOM

#### Bathroom, En-suite & Cloakroom Styles

Ideal Standard in white finish.

#### Bathroom/En-suite & Cloakroom Basin

Sphere or corner basin with chrome trap.
Please refer to drawings to confirm basin design.

#### WC

Concept close coupled back-to-wall pan with Arc dual flush cistern.

#### Bath

Tempo Arc Bath with Meridian Isocore bath panel.

#### Brassware

Ideal Standard single lever tap.

#### Wall Tiles

Choice of wall tiles to bathroom en-suite and cloakroom. See My Redrow for details. Subject to build stage.

#### Towel Warmer

Towel warmer in chrome effect finish to bathroom and en-suites.

#### Shower over Bath

Shower valve and screen to be provided above bath where there is no separate shower enclosure in the bathroom.

#### Shower Valve

Aqualisa shower valve.


#### **Shaver Sockets**

In bathroom and en-suite where applicable.

#### Mirrors

To be fitted above bathroom and en-suite wash basins where applicable. See Sales Consultant for details.





#### **EXTERIOR**

#### Front

**External Doors** 

GRP door. With patterned glass. Style of door to be as indicated on house plan, frame to be uPVC.

#### Rear

GRP door with patterned glass, finished internally and externally in white.

#### Security

Multi point locking system to front and rear doors of house.

#### **External Front Lights**

Grand Georgian lantern to front entrance, downlight where entrance is recessed.

#### Garage

To specific plots, see Sales Consultant for more information.

#### Garage Doors

Hörmann "Ilkley"style steel up & over to front.

Door finish to be painted to match front door colour.

#### Power to Garage

Double power point and lighting pendant (to properties with an integral garage and where garage lies within the curtilage of the property).

#### Garden

**External Fencing** – Refer to layouts.

#### External Fencing/Gates

Side and rear — Vertical boarding 1.8m high.

**Gate** – 1.8 timber gate.

**Paving** – Buff riven faced flags as indicated on drawing.

**Turfing** – Turf to front and rear gardens. Refer to layout or Sales Consultant for landscaping details.

Outside Tap – Refer to drawing for location.

# **ॐ** REDROW

# OUR COMMITMENT TO HOME-BUYERS

#### Customer charter

At Redrow, we're committed to delivering a quality service throughout the whole home-buying process and beyond. This Customer Charter sets out our commitment to you, our customer.

Full details of our service are covered within our Home Buyer Guide, a copy of which will be provided to you when you reserve your new Redrow home. We will also comply with the requirements of the Consumer Code for Home Builders ("Consumer Code"). A copy of the code is also on our website at www.redrow.co.uk

- Please ask a Sales Consultant if you require a printed hard copy.
- We'll provide you with full details and clear information about your chosen home.
- We'll provide trained and knowledgeable staff to assist you in the home buying process.
- We'll be available to answer any questions you may have and will provide you with any relevant contact details.
- We'll assist you during the selection of Standard Choices and Optional Extras for your new home.
- We'll provide you with health and safety advice to minimise the risk of danger during construction and in the use of your new home after you move in.

- We'll provide you with reliable information about the Buildmark Cover, and any other cover from which you may benefit.
- We'll keep you fully informed about the completion and occupation of your new home.
- We'll ensure that the functions and facilities of your home are demonstrated to you prior to moving in.
- •We'll inform you about the after-sales service we provide, as set out in the Home Buyer Guide. Our aim is to deal effectively and efficiently with both routine service matters and with any emergencies.
- •We'll provide you with details of who to contact if you believe we have not satisfactorily fulfilled our Charter commitments.





# OUR REQUIREMENTS AS HOME-BUILDERS

Consumer code

#### 1. ADOPTING THE CODE

#### 1.1 Adopting the Code

Home Builders must comply with the Requirements of the Consumer Code and have regard to good practice guidance.

#### 1.2 Making the Code available

The Consumer Code for Home Builders' Scheme logo must be prominently displayed in Home Builders' sales offices, those of appointed selling agents, and in sales brochures.

All Home Buyers who reserve a Home should be provided with a copy of the Code Scheme with the Reservation agreement.

#### 1.3 Customer Service: before legal completion

The Home Builder must have suitable systems and procedures to ensure it can reliably and accurately meet the commitments on service, procedures and information in the Code.

#### 1.4 Appropriately trained customer service staff

The Home Builder must provide suitable training to all staff who deal with Home Buyers about their responsibilities to them and what the Code means for the company and its directors.

#### 1.5 Sales and advertising

Sales and advertising material and activity must be clear and truthful.

#### 2. INFORMATION - PRE-CONTRACT

#### 2.1 Pre-purchase information

Home Buyers must be given enough pre-purchase information to help them make suitably informed purchasing decisions.

In all cases this information must include:

- a written Reservation agreement;
- an explanation of the Home Warranty cover;
- a description of any management services and organisations to which the Home Buyer will be committed and an estimate of their cost;
- the nature and method of assessment of any event fees such as transfer fees or similar liabilities.

Also, if a Home is not yet completed, the information must include:

- a brochure or plan illustrating the general layout, appearance and plot position of the Home;
- a list of the Home's contents;
- the standards to which the Home is being built.

#### 2.2 Contact information

Home Buyers must be told how their questions will be dealt with and who to contact during the sale, purchase and completion of the Home.

#### 2.3 Warranty cover

Home Buyers must be given accurate and reliable information about the insurance-backed warranty provided on the Home.



#### 1.1 Health and safety for visitors to

developments under construction

Home Buyers must be informed about the health
and safety precautions they should take when
visiting a development under construction.

#### 1.2 Pre-contract information

Home Builders must advise Home Buyers to appoint a professional legal adviser to carry out the legal formalities of buying the Home and to represent their interests.

#### 1.3 Reservation

Home Buyers must be given a Reservation agreement that sets out clearly the

Reservation's terms, including, but not limited to:

- the amount of the Reservation fee;
- what is being sold;
- the purchase price;
- how and when the Reservation agreement will end;
- how long the price remains valid;
- the nature and estimated cost and of any management services the Home Buyer must pay for;
- the nature and method of assessment of any event fees such as transfer fees or similar liabilities.

The Reservation fee must be reimbursed if the Reservation agreement is cancelled. The Home Buyer must be told of any deductions that may be made. While the Reservation agreement is in force, the Home Builder must not enter into a new Reservation agreement or sale agreement with another customer on the same Home.

# 1. INFORMATION - EXCHANGE OF CONTRACT

#### 1.1 The contract

Contract of sale terms and conditions must:

- be clear and fair;
- comply with all relevant legislation;
- clearly state the contract termination rights.

# 1.2 Timing of construction, completion and handover

The Home Buyer must be given reliable and realistic information about when construction of the Home may be finished, the date of Legal Completion, and the date for handover of the Home.

#### 1.3 Contract termination rights

The Home Buyer must be told about their right to terminate the contract.

#### **1.4 Contract deposits and pre-payments**

The Home Builder must clearly explain how Home Buyers' contract deposits are protected and how any other pre-payments are dealt with.

## 2. INFORMATION - DURING OCCUPATION

#### 2.1 After-sales service

The Home Builder must provide the Home Buyer with an accessible after-sales service, and explain what the service includes, who to contact, and what guarantees and warranties apply to the Home.

# 2.2 Health and safety for Home Buyers on developments under construction

Home Buyers must be told about the health and safety precautions they should take when living on a development where building work continues.

#### 3. COMPLAINTS AND DISPUTES

#### 3.1 Complaints handling

The Home Builder must have a system and procedures for receiving, handling, and resolving Home Buyers' service calls and complaints.

The Home Builder must let the Home Buyer know of this, and of the dispute resolution arrangements operated as part of this Code, in writing.

#### 3.2 Co-operation with professional advisers

The Home Builder must co-operate with appropriately qualified professional advisers appointed by the Home Buyer to resolve disputes.

